

# **Liebert**®

GXT4™ UPS

5kVA-10kVA

Intelligent, Reliable UPS Protection



## **Best Protection for Critical Network Applications**

Today's converged networks require increased availability and reliability. IT professionals require higher density power protection systems that adapt to mixed load voltages and plug types, while remaining easy to install and maintain.

#### The Vertiv™ Solution

The Liebert® GXT4 UPS meets the need for higher power capacities in small spaces. This true on-line double conversion UPS system is available in larger capacity models of 5kVA – 10kVA, and features integrated maintenance bypass, as well as optional extended battery runtime. Plus, Liebert Services provides an optional Power Assurance Package for life-cycle support for your UPS, including installation, start-up, and on-site service.

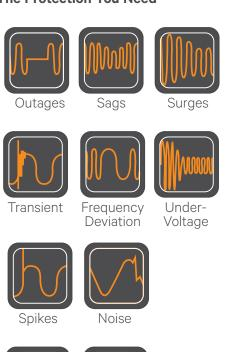
The Liebert GXT4 UPS is designed for use in either rack or tower configurations.

220V, 230V and 240V 50/60 Hz models are offered with CE and C-tick markings.

## **Dual Voltages For Multiple Applications**

Output voltages of 240/120, 208/120, 230/115, 220/110, or 200/100 VAC provide the flexibility to adapt to multiple load requirements without the need to add additional transformers that take up extra space and add weight. Input power factor correction to 0.99 reduces current harmonics and their heating effects.

#### The Protection You Need

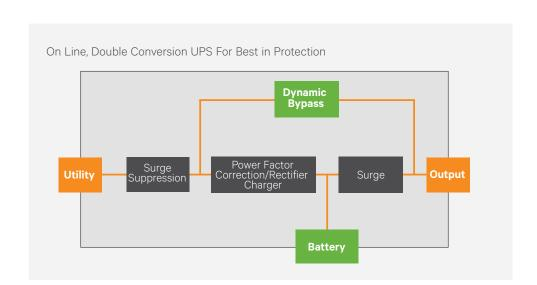


Harmonics

Over-

Voltage







## **Liebert® GXT4™ UPS includes these outstanding features:**

#### Flexibility:

- Rack/tower configuration. The versatile unit installs in either configuration, and includes a rotating color LCD display.
- Automatic frequency detection.
   Detects and matches line input
   frequencies of either 60 or 50 Hz and
   can also be programmed to convert from
   one to the other.
- Replaceable hot-swappable internal batteries. Provide 5-8 minutes of runtime at full load depending on the model.
- Additional runtime with additional battery cabinets. UPS cabinet includes rear panel plug-and-play connections for optional battery cabinets. Cabinet sizes: 5/6 kVA 208/120V - 2U, 6 kVA 208V and 8-10 kVA 208/120V - 4U.
- Optional Unity communications card with environmental sensors (Options for temperature, humidity, leak detection, door open status and more).
- Liebert IntelliSlot™ communications port. Provide SNMP and web-based monitoring and control of your UPS.
- Includes Windows-based configuration program. Allows various operating parameters to be adjusted and tests to be scheduled.
- Built-in USB communications for use with Liebert MultiLink™ Automated Shutdown Software. Allows you to monitor communication between the UPS and a server, and ensures a graceful unattended shutdown.
- Built-in closure signals. Provides notification to monitoring systems of operating conditions.
- Emergency Power Off (EPO). Terminal connections to integrate into your Emergency Power Off (EPO) system.

#### **Higher Availability:**

- Wider input voltage window minimizes battery use. Features a wide input voltage window that allows the UPS to support the critical load without having to transfer to battery, extending battery life for when it is truly needed.
- Internal automatic and manual bypass.
   Assures continuity of power to critical loads during system maintenance or in case of internal fault.
- Self-diagnostics. Automatically tests unit electronics and batteries. Designed to simplify maintenance and troubleshooting.

#### **Lowest Total Cost Of Ownership:**

- Selectable Eco-Mode. Connected equipment can be powered through the bypass while the inverter remains at idle, reducing electricity consumption.
- Standard two-year advanced replacement warranty. No-hassle warranty provides paid shipping both ways. Optional one-year and three year extensions available.
- Battery cutoff voltage.
   Automatically adjusts based on load, extending battery life by preventing over-discharge of batteries.
- ENERGY STAR® qualified UPS models
   UPS products meeting the EPA's
   requirements use an average of 35% less
   energy than their standard counterparts.



## Communications For Power Monitoring And Control

The Unity communications card has been enhanced with direct sensor support.

 Up to 10 Liebert sensors can be wired in series and can report a discrete SNMP trap when their status changes.



- Any SNMP monitoring and notification software, such as Liebert Nform can be used to monitor a change in state of these sensors.
- Monitor temperature, humidity, door open status, leak detection and more

The Liebert GXT4 UPS is also fully compatible with:

- Liebert MultiLink™ Automated
   System Shutdown Software
- Liebert Nform™
   Monitoring Software
- Liebert Universal Monitor And Remote Power Monitor Panels
- Liebert SiteScan®
- *Trellis*™ Platform
- Third-Party Monitoring Systems



Optional Unity communications card provides SNMP and web based management as well as connection for optional environmental sensors

## 5 and 6kVA Models Offer True On-Line Power In A Convenient Rack Configuration

Liebert® GXT4™ UPS 5 and 6kVA models are true on-line UPS systems that provide internal batteries and dual output voltage.

They are an ideal fit for applications where the power requirements are demanding such as network closets or small equipment racks.

#### **Adaptable Design**

For installation flexibility, the Liebert GXT4 UPS 5 and 6kVA models allow you to choose from several different wiring configurations made possible by the use of removable power distribution boxes (PODs) that simply plug into the rear of the UPS. The standard box provides terminal blocks for hardwired input and output connections. An optional hardwire version that includes a maintenance bypass is also available.

When the ease of plug-and-play power connections is desired, optional versions of the power distribution box convert Liebert GXT4 UPS 5 and 6kVA units to a cord-type input with receptacles for output distribution, and also offers maintenance bypass capability that allows hot-swapping of the entire UPS without interruption of power to the connected load.

The UPS has as adaptable dual inverter design, capable of providing output voltages of 240/120, 208/120, 230/115, 220/110, or 200/100 and an output power factor of 0.8.



5 and 6 kVA Model shown in rack mount position



6 kVA Model shown in tower orientation

#### 8kVA and 10kVA Models Provide Even More Power

The Liebert GXT4 UPS 8 and 10kVA units offer a flexible solution for protecting rack-mount equipment, including VoIP and PoE.

Specifically designed for use with the new generation of high power switches, these compact UPS systems pack 8kVA (7.2kW) or 10kVA (9kW) of power into a 6U rack/tower package with flexible output voltage and optional output distribution. The UPS includes built-in, replaceable batteries for up to 5-8 minutes of runtime at full load depending on model.

## **Adaptable Design**

The UPS has a dual inverter design, capable of providing 5 output voltages of 240/120, 208/120, 230/115, 220/110, or 200/100 and an output power factor of 0.9. The 6U size is the smallest for 208/120 selectable voltage in the 8-10kVA model range.

The unit features integrated internal automatic and manual maintenance bypass, power module, battery modules, and optional plug-and-play distribution plates.

The standard 8 and 10kVA models include terminal blocks for hardwired connections of both input and output. Optional power distribution modules (PODs) are available to add output receptacles to the rear panel of the unit.

#### **Hot-Swappable Operation**

Liebert GXT4 UPS 8 and 10kVA units feature three bays for one power module and two battery modules. The chassis contains a bypass switch that allows all modules to be removed without powering down the connected load.



UPS is hardwire input/output with maintenance bypass and includes no POD standard.



Optional PODs available



8-10 kVA Models



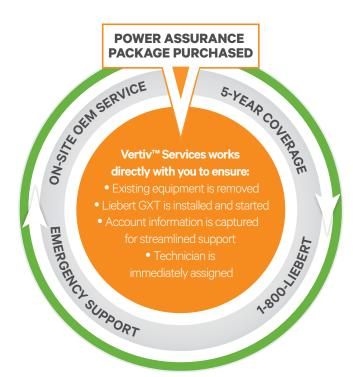
## **Total Care and Support for Critical Systems**

## Power Assurance Package: Comprehensive On-site Services – A Partner To Assure Uptime

- Five-year protection plan: with 100% parts coverage and 7x24 emergency service.
- On-site installation and start-up: Installation and start-up of UPS and internal batteries (excludes hard-wired applications), configuration of new UPS and accesories, and, if purchased, safe removal and disposal of old UPS and batteries.
- **On-Site service support:** 7x24 support (within 150 miles of regional service center) and 100 percent labor and travel coverage.
- 100% parts coverage: For internal batteries, POD (Power Output Distribution) and web card.
- 7x24 Access to customer resolution center and on-line access to Customer Services Network.
- **Preventative Maintenance** in third to fifth year for 5-10kVA models only.

## **Key Benefits:**

- Pain-free multi-site rollout management
- Frees up time-strapped IT staff by managing and tracking UPS health, maintenance and service.
- Reduces the worry of critical equipment downtime.
- Ensures rapid recovery in the event of failure within 24-48 hours.
- Frees you from the responsibility of handling and documenting the disposal of hazardous materials, like batteries.





## **Product Specifications**

Model Number	GXT4-5000RT208	GXT4-6000RT208	GXT4-8000RT208	GXT4-10000RT208	GXT4-6000RTL630	
Model Rating	4000W/5000VA	4800W/6000VA	7200W/8000VA	9000W/10000VA	4200W/6000VA	
Dimensions, Rack Mount, W x D x H Unit in. (mm)	16.9 x 26.1 x 6.8 16.9 x 26.5 x 10.3 (430 x 662 x 173) (430 x 672 x 261)				16.9 x 22.6 x 8.5 (430 x 574 x 217)	
Weight Unit, lb (kg)	131.8	132.2 (60)				
Input AC Parameters						
Nominal Operating Frequency	50 or 60Hz (Factory Default is 60Hz) 50 or 60Hz (Factor					
Factory Default VAC		208VAC				
Factory Default L1-N, L2-N VAC		-				
Input Frequency w/o Battery Operation		40 -	· 70 Hz		40 - 70Hz	
Input Power Connection		Hardwire Terminal E	Block 3W + G (L-L-N-G)		L6-30P Plug (on PD-L630 power distribution box)	
L1-N, L2-N Maximum Allowable VAC		150	OVAC		-	
Output AC Parameters						
Factory Default VAC		120/208VAC	@ 120 degrees		208	
Factory Default L1-N, L2-N VAC		120VA	C nominal		-	
User Configurable L1-N, L2-N VAC		100/110/115,	/120/VAC, ±2%		-	
Overload Rating						
105% to 130%			1 Minute			
131% to 150%			10 seconds	S		
151% to 200%			1 second			
>200% (impact load)			At least 5 cyc	cles		
Environmental						
Operating Temp, °F (°C)		32 to 10	4 (0 to 40)		32 to 104 (0 to 40)	
Storage Temp, °F (°C)			5 to 122 (-15 to	50)		
Audible Noise		Less than 55dBA at	3.2ft. (1m) rear; less than	50dBA at 3.2ft. (1m) front	and sides	
Operating Elevation		Up to 10	,000 ft. (3000m) at 77°F	(25°C) without derating		
Relative Humidity			0% to 95%, non-co	ndensing		
Agency						
Safety			UL 1778, c-UL L	Listed		
RFI/EMI			FCC Class	A		
Surge Immunity		IEEE/ANSI C62.	41 Category A & B		EN61000-4-5	
Transportation			ISTA Procedu	re 1E		
ENERGY STAR® qualified			YES			

REPLACEMENT INTERNAL BATTERY PART NUMBERS						
Model Number	GXT4-144VBATKIT	GXT4-240VBATKIT	GXT4-288VBATKIT			
Used with UPS Model	GXT4-5000RT208 GXT4-6000RT208	GXT4-6000RTL630	GXT4-8000RT208 GXT4-10000RT208			
Dimensions, W x D x H, Unit in (mm)	8.1 x 19.3 x 2.8 (206 x 490 x 70)	7.2 x 15.4 x 4.4 (184 x 390 x 113)	8.1 x 19.7 x 5.3 (207 x 500 x 135)			
Weight, Unit lb (kg)	75.8 (34.4)	45.4 (20.6)	71.1 (32.3)			

#### **Battery Parameters**

Туре		Valve-regulated, non-spillable, flame reta	ardant, lead acid
Kit Quantity x Battery Quantity x V x Rating	2 x 6 x 12V x 9.0 AH	2 x 10 x 12V x 5.0AH	2 x 12 x 12V x 9.0 AH
Recharge Time		3 hours to 90% capacity after full discharge	ge into 100% load



EXTERNAL BATTERY CA	ABINET SPECIFICAT	ions							
Model Number		GXT4-144VBATT		GXT4-2	40VBATT		GXT4-	-288VBATT	
Used w/UPS Model		GXT4-5000 & GXT4-6000RT208		GXT4-6000RTL630		GXT4-8000 & GXT4-10000RT208		3	
Dimensions, W x D x H, Unit (with bezel) in. (mm)		16.9 x 26.1 x 3.3 (430 x 662 x 85)		16.9 x 22 (430 x 5				26.5 x 6.8 672 x 173)	
Weight, Unit lb (kg)		99.9 (45.3)		143.3 (65	5)		167.6 (	76.2)	
Battery Parameters									
Туре				Valve-	regulated, non-	spillable, lead a	icid		
Kit Quantity x Battery Qua	antity x Rating	2 x 6 x 12V x 9.0 AH		2 x 10 x	12V x 9.0 AH		2 x 12	x 12V x 9.0 AH	1
Environmental		Operating Temp, Storag	ge Temp, Opera	ating Elevation, a	nd Relative Hu	midity: Same as	UPS		
POWER DISTRIBUTION E	BOX SPECIFICATION	NS: GXT4-5000RT208,	GXT4-6000R	T208 AND GXT	4-6000RTL63	30*			
Power Distribution Box Model Number	PD2-HDWR -MBS	PD2-001	PD2-002	PD2-003	PD2-004	PD2-005	PD2-006	PD2-007	PD2-L630*
Dimensions, W x D x H, Unit in (mm)			5.2	x15.5x3.5 (132x39	3x88)				4.7x13.2x4.1 (119x335x105)
Weight, lb (kg)	8.2 (3.7)	11 (5)	10.8 (4.9)	10.8 (4.9)	12.1 (5.5)	12.8 (5.8)	11.7 (5.3)	11.7 (5.3)	8.8 (4)
Electrical Specifications									
Amp Rating			30.	A 2-pole input br	eaker for UPS	input power			
Input Power Connections	Hardwired				L14-30P				(1) L6-30P on a 10.5 foot (3.2m) cord
Output Power Connection	Hardwired	(1)L6-30R, (1)L14-30R, (4) 5-15/20R	(2)L6-20R (2)5-15/20R T-slot	(2)L6-30R (4)5-15/20R T-slot	(4) L5-20R (2) L5-30R	(4) L5-20R (2) L6-30R	(4) L6-20R	(2) L6-20R (2) L5-20R	(2) L6-20R (2) L6-30R
PD2-L630 is only compatible with t		T-slot							
	the GX14-6000R1L630 UF	S model							
POWER DISTRIBUTION E			208 AND GXT	<sup>-</sup> 4-10000RT208		_	-	-	_
POWER DISTRIBUTION E Power Distribution Box Model Number				74-10000RT208 PD2-103	PD2-10	04	PD2-105		PD2-106
Power Distribution Box	BOX SPECIFICATION	NS FOR GXT4-8000RT		PD2-103			PD2-105		PD2-106
Power Distribution Box Model Number Dimensions, W x H,	BOX SPECIFICATION	NS FOR GXT4-8000RT	ı	PD2-103	PD2-10	5)	PD2-105		<b>PD2-106</b> 6.6 (3)
Power Distribution Box Model Number Dimensions, W x H, Unit in. (mm)	BOX SPECIFICATION PD2-101	NS FOR GXT4-8000RT PD2-102	ı	<b>PD2-103</b>	<b>PD2-10</b> x 5.7 (188 x 145	5)			
Power Distribution Box Model Number Dimensions, W x H, Unit in. (mm) Weight, Unit lb (kg)	BOX SPECIFICATION PD2-101	NS FOR GXT4-8000RT PD2-102	ı	<b>PD2-103</b>	<b>PD2-10</b> x 5.7 (188 x 145	5)			
Power Distribution Box Model Number  Dimensions, W x H, Unit in. (mm)  Weight, Unit lb (kg)  Electrical Specifications	BOX SPECIFICATION PD2-101	NS FOR GXT4-8000RT PD2-102	ı	<b>PD2-103</b>	PD2-10 x 5.7 (188 x 145 6.6 (3) 63 Amps	5)			
Power Distribution Box Model Number  Dimensions, W x H, Unit in. (mm)  Weight, Unit Ib (kg)  Electrical Specifications  Amp Rating  Input Power	BOX SPECIFICATION PD2-101	PD2-102 6.6 (3) (4) L6-20R	6	7.4 6.6 (3)	PD2-10 x 5.7 (188 x 145 6.6 (3) 63 Amps stor 3W + G(L-I	5) L-N-G) to UPS 5/20R T-slot 30R	4.4 (2)	R T-slot (2)	
Power Distribution Box Model Number  Dimensions, W x H, Unit in. (mm)  Weight, Unit Ib (kg)  Electrical Specifications  Amp Rating  Input Power  Connections  Output Power	PD2-101  4.4 (2)  (2) L6-30R (8) 5-15/20R	PD2-102  6.6 (3)  (4) L6-20R T-slot  (4) 5-15/20	(R T-slot	7.4 7.4 6.6 (3) Custom Connec (4) 5-15/20R T-sla (4) L6-30R	PD2-10 x 5.7 (188 x 148 6.6 (3) 63 Amps stor 3W + G(L-l ot (4) 5-18 (2) L6- (2) L6-	5) L-N-G) to UPS 5/20R T-slot 30R	4.4 (2) (4) 5-15/20 L5-30R		6.6 (3) (4) L6-20R
Power Distribution Box Model Number  Dimensions, W x H, Unit in. (mm)  Weight, Unit lb (kg)  Electrical Specifications  Amp Rating Input Power Connections  Output Power Connection	PD2-101  4.4 (2)  (2) L6-30R (8) 5-15/20R	PD2-102  6.6 (3)  (4) L6-20R T-slot  (4) 5-15/20	(R T-slot	7.4 7.4 6.6 (3) Custom Connec (4) 5-15/20R T-sla (4) L6-30R	PD2-16 x 5.7 (188 x 145 6.6 (3) 63 Amps stor 3W + G(L-L ot (4) 5-1 (2) L6- (2) L6-	5) L-N-G) to UPS 5/20R T-slot 30R	4.4 (2) (4) 5-15/20 L5-30R		6.6 (3) (4) L6-20R
Power Distribution Box Model Number  Dimensions, W x H, Unit in. (mm)  Weight, Unit Ib (kg)  Electrical Specifications  Amp Rating Input Power Connections  Output Power Connection  POWER DISTRIBUTION E	4.4 (2)  (2) L6-30R (8) 5-15/20R	15 FOR GXT4-8000RT PD2-102 6.6 (3) (4) L6-20R T-slot (4) 5-15/20 NS FOR GXT4-8000RT	R T-slot ( 208 AND GXT	7.4 5.6 (3)  Custom Connect (4) 5-15/20R T-slc (4) L6-30R	PD2-16 x 5.7 (188 x 145 6.6 (3) 63 Amps ctor 3W + G(L-1 ct (4) 5-1 (2) L6- (2) L6-	5) L-N-G) to UPS 5/20R T-slot 30R 20R	4.4 (2) (4) 5-15/20 L5-30R (2) L5-20R		6.6 (3) (4) L6-20R (4) L5-20R
Power Distribution Box Model Number  Dimensions, W x H, Unit in. (mm)  Weight, Unit lb (kg)  Electrical Specifications  Amp Rating  Input Power  Connections  Output Power  Connection  POWER DISTRIBUTION E  Power Distribution Box Model Number  Dimensions, W x H,	4.4 (2)  (2) L6-30R (8) 5-15/20R	15 FOR GXT4-8000RT PD2-102 6.6 (3) (4) L6-20R T-slot (4) 5-15/20 NS FOR GXT4-8000RT	R T-slot ( 208 AND GXT	7.4 6.6 (3)  Custom Connect (4) 5-15/20R T-slo (4) L6-30R  74-10000RT208	PD2-16 x 5.7 (188 x 145 6.6 (3) 63 Amps ctor 3W + G(L-1 ct (4) 5-1 (2) L6- (2) L6-	5) L-N-G) to UPS 5/20R T-slot 30R 20R	4.4 (2) (4) 5-15/20 L5-30R (2) L5-20R		6.6 (3) (4) L6-20R (4) L5-20R
Power Distribution Box Model Number  Dimensions, W x H, Unit in. (mm)  Weight, Unit lb (kg)  Electrical Specifications  Amp Rating Input Power Connections  Output Power Connection  POWER DISTRIBUTION E  Power Distribution Box Model Number  Dimensions, W x H, Unit in. (mm)	4.4 (2)  (2) L6-30R (8) 5-15/20R	4) L6-20R T-slot (4) 5-15/20 SFOR GXT4-8000RT	R T-slot ( 208 AND GXT PD2-109	7.4 6.6 (3)  Custom Connect (4) 5-15/20R T-slo (4) L6-30R  74-10000RT208	PD2-16 x 5.7 (188 x 145 6.6 (3) 63 Amps ctor 3W + G(L-1 ct (4) 5-1 (2) L6- (2) L6-	5) L-N-G) to UPS 5/20R T-slot 30R 20R PD2-201	4.4 (2) (4) 5-15/20 L5-30R (2) L5-20R		6.6 (3)  (4) L6-20R (4) L5-20R
Power Distribution Box Model Number  Dimensions, W x H, Unit in. (mm)  Weight, Unit lb (kg)  Electrical Specifications  Amp Rating  Input Power  Connections  Output Power  Connection  POWER DISTRIBUTION E  Power Distribution Box Model Number  Dimensions, W x H, Unit in. (mm)  Weight, Unit lb (kg)	4.4 (2)  (2) L6-30R (8) 5-15/20R	4) L6-20R T-slot (4) 5-15/20 SFOR GXT4-8000RT	R T-slot ( 208 AND GXT PD2-109	7.4 6.6 (3)  Custom Connect (4) 5-15/20R T-slo (4) L6-30R  74-10000RT208	PD2-16 x 5.7 (188 x 145 6.6 (3) 63 Amps ctor 3W + G(L-1 ct (4) 5-1 (2) L6- (2) L6-	5) L-N-G) to UPS 5/20R T-slot 30R 20R PD2-201	4.4 (2) (4) 5-15/20 L5-30R (2) L5-20R		6.6 (3)  (4) L6-20R (4) L5-20R
Power Distribution Box Model Number  Dimensions, W x H, Unit in. (mm)  Weight, Unit lb (kg)  Electrical Specifications  Amp Rating  Input Power Connections  Output Power Connection  Power Distribution Box Model Number  Dimensions, W x H, Unit in. (mm)  Weight, Unit lb (kg)  Electrical Specifications	4.4 (2)  (2) L6-30R (8) 5-15/20R	4) L6-20R T-slot (4) 5-15/20 SFOR GXT4-8000RT	R T-slot ( 208 AND GXT PD2-109	7.4 6.6 (3)  Custom Connect (4) 5-15/20R T-slc (4) L6-30R  PD2-3 7.4 x 5.7 (188 x 14)	PD2-16 x 5.7 (188 x 145 6.6 (3) 63 Amps stor 3W + G(L-I (2) L6-(2) L6- (20) L6-	5) L-N-G) to UPS 5/20R T-slot 30R 20R PD2-201	4.4 (2) (4) 5-15/20 L5-30R (2) L5-20R		6.6 (3)  (4) L6-20R (4) L5-20R



VertivCo.com | Vertiv Headquarters, 1050 Dearborn Drive, Columbus, OH, 43085, USA

© 2016 Vertiv Co. All rights reserved. Vertiv and the Vertiv logo are trademarks or registered trademarks of Vertiv Co. All other names and logos referred to are trade names, trademarks or registered trademarks of their respective owners. While every precaution has been taken to ensure accuracy and completeness herein, Vertiv Co. assumes no responsibility, and disclaims all liability, for damages resulting from use of this information or for any errors or omissions. Specifications are subject to change without notice.