STL624



FEATURES

- Fits 10" to 29" displays, up to 25lb (11kg)
- The low-profile design holds the display just 2.05" (52mm) from the wall.
- Quick and easy, Hook-and-Hang[™] one-person installation
- Landscape or portrait mounting options increases display versatility
- Easy leveling ±5° after display installation
- Mounts to wood studs, concrete, cinder block or metal studs (metal stud accessory required)
- VESA® 75 and 100mm compliant
- Installation hardware included
- UL Listed
- Five-year warranty

SMARTMOUNT TIlting Wall Mount


For 10" to 29" Displays

The SmartMountLTTM series tilting wall mounts offer both easy installation and versatile display adjustment. Designed for smaller displays, the mounts hold the display just 2.05" (52mm) from the wall. The One-TouchTM tilt feature allows you to smoothly and easily adjust the viewing angle of the display ±15°. After the display has been installed, the ±5° roll ensures the display is perfectly level. The landscape or portrait mounting options offers versatility for installation applications.



Display size: 10"-29'







ONE-TOUCH™ TILT

adiustment

Offers ±15° of viewing angle

±15° of viewing angle adjustment



Low profile design — sits just 2.05" (55mm) from the wall



Patented. Utility Patent No.8,157,233 8,282,059 8,313,073.



STL624

SmartMountLT™ Tilting Wall Mount for 10" to 29" Displays

Product Specifications

	DIMENSIONS (W x H x D)	PRODUCT WEIGHT	LOAD CAPACITY	FINISH	AVAILABLE COLORS
STL624	4.75" x 4.88" x 2.05"-2.76" (121 x 124 x 52-70mm)	1.13lb (0.51kg)	25lb (11kg)	Matte	Black

Package Specifications

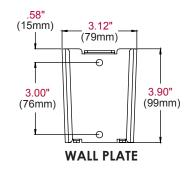
	PACKAGE SIZE (W x H x D)	PACKAGE SHIP WEIGHT	PACKAGE UPC CODE	PACKAGE CONTENTS	UNITS IN PACKAGE
STL624	5.90" x 5.13" x 2.30" (150 x 130 x 58mm)	1.30lb (0.59kg)	735029292678	Wall mount, attachment hardware and installation instructions	1

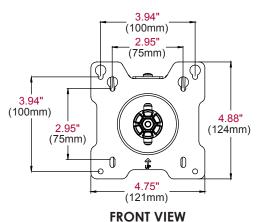
Accessories

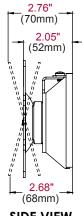
ESHV30:

ACC972:	VESA® 200 x 100mm Adaptor Plates	ACC215:	Metal Stud Fastener Kit
ESHV10:	Single AV Wall Shelf	ACC918:	Security Fasteners for Wall Arms
ESHV20:	Sinale AV Wall Shelf with Glass		

Dual AV Wall Shelf with Glass







SIDE VIEW +/-15° TILT

ARCHITECTS SPECIFICATIONS

The Tilting Wall Mount shall be a Peerless-AV model STL624 and shall be located where indicated on the plans. Assembly and installation shall be done according to instructions provided by the manufacturer.

Peerless Industries, Inc. ■ 2300 White Oak Circle ■ Aurora, IL 60502 ■ (800) 865-2112 ■ (630) 375-5100 ■ Fax: (800) 359-6500 ■ peerless-av.com